1	Running Head: COLLECTIVE EFFICACY MANIPULATION
2	
3	
4	Observation Interventions as a Means to Manipulate Collective Efficacy in Groups
5	
6	
7	Adam M. Bruton and Stephen D. Mellalieu
8	Swansea University, United Kingdom
9	David A. Shearer
10	University of Glamorgan, United Kingdom
11	
12	
13	Author Note
14	
15	Adam Bruton, Department of Sport and Exercise Science, College of Engineering, Swansea
16	University; Stephen Mellalieu, Department of Sport and Exercise Science, College of
17	Engineering, Swansea University; David Shearer, School of Psychology, University of
18	Glamorgan.
19	Correspondence concerning this article should be addressed to Adam Bruton,
20	Department of Sport and Exercise Science, College of Engineering, Swansea University,
21	Wales, UK, SA2 8PP. E-mail: 487425@swansea.ac.uk
22	
23	
24	
25	

1

#### Abstract

2 The purpose of this multi-study investigation was to examine observation as an intervention 3 for the manipulation of individual collective efficacy beliefs. Study one compared the effects 4 of positive, neutral and negative video footage of practice trials from an obstacle course task 5 on collective efficacy beliefs in assigned groups. The content of the observation intervention (i.e., positive, neutral, and negative video footage) significantly influenced the direction of 6 7 change in collective efficacy (p < .05). Study two assessed the influence of content 8 familiarity (own team/sport v unfamiliar team/sport) on individual collective efficacy 9 perceptions when observing positive footage of competitive basketball performance. 10 Collective efficacy significantly increased for both the familiar and unfamiliar conditions 11 post-intervention, with the largest increase for the familiar condition (p < .05). The studies 12 support the use of observation as an intervention to enhance individual perceptions of 13 collective efficacy in group-based activities. The findings suggest that observations of any 14 group displaying positive group characteristics are likely to increase collective efficacy 15 beliefs, however, observation of one's own team leads to the greatest increases. 16 Key words: collective efficacy, observation, manipulation, content, familiarity

1	Observation as a Means to Manipulate Collective Efficacy in Groups
2	Bandura's (1977) self-efficacy theory was developed within the framework of social
3	cognitive theory and was first introduced to explain and adapt human behavior. Bandura
4	(1997) defined self-efficacy as "beliefs in one's capabilities to organise and execute the
5	courses of action required to produce given attainments" (p.3). Bandura (1982, 1997) also
6	acknowledged that humans often work together towards collective objectives within groups
7	or teams and proposed that groups have collective efficacy beliefs regarding their functional
8	abilities for specific tasks. Bandura (1997) defined collective efficacy as "a group's shared
9	belief in its conjoint capability to organize and execute the courses of action required to
10	produce given levels of attainment" (p. 477).
11	Collective efficacy is important for group performance because it influences a group's
12	task choice, effort expenditure, persistence in the face of failure, and resistance to
13	discouragement (Bandura, 1997). A positive relationship between collective efficacy and
14	sporting performance has been reported in both laboratory (Greenlees, Graydon, & Maynard,
15	1999, 2000; Hodges & Carron, 1992) and field settings (Feltz & Lirgg, 1998; Myers, Feltz, &
16	Short, 2004; Myers, Payment, & Feltz, 2004). For example, Feltz and Lirgg's (1998) season-
17	long investigation of intercollegiate hockey identified collective efficacy as the strongest
18	predictor of team performance. Specifically, previous performance predicted collective
19	efficacy beliefs, which in turn predicted team performance. The reciprocal relationship
20	between collective efficacy and group performance has subsequently been supported across a
21	variety of sports including: American football (Myers, Feltz, et al., 2004), basketball
22	(Watson, Chemers, & Preiser, 2001), and ice hockey (Myers, Payment, et al., 2004).
23	Collective efficacy is also positively related to other psychological constructs important
24	towards performance at an individual and group level, including self-efficacy (e.g., Magyar,
25	Feltz, & Simpson, 2004) and group cohesion (e.g., Kozub & McDonnell, 2000). Indeed,

1 there is increasing evidence to suggest that collective efficacy has a positive effect upon 2 group performance in organisational, sport, education, nursing, and military settings (see e.g., 3 Bandura, 1993; George & Feltz, 1995; Gibson, 1999; Goddard, Hoy, & Hoy, 2004; Zaccaro, 4 Blair, Peterson, & Zazanis, 1995). 5 The close association between self-efficacy and collective efficacy has led researchers 6 to suggest that the two constructs share the same antecedents (enactive mastery experiences, 7 vicarious experience, verbal persuasion, and physiological/affective states) with the addition 8 of leadership, cohesion and group size specific to collective efficacy (cf. Bandura, 1997; 9 Carron & Hausenblas, 1998). Research has since indicated that mastery experiences are the 10 strongest source of self-efficacy information (for a full review see Short & Ross-Stewart, 11 2009) and are important towards the development of collective efficacy perceptions (e.g., 12 Goddard, 2001). Bandura also outlined the importance of vicarious experiences when 13 developing efficacy beliefs, a position that has subsequently received empirical support (e.g., 14 Gorrell & Capron, 1990; Hagen, Gutkin, Wilson, & Oats, 1998). 15 Although the current study does not measure constructs at the neural activation 16 systems level, a complete understanding of psychological constructs cannot be achieved through abstract constructions of behavior alone. To fully understand psychological 17 18 constructs we must integrate our understanding of both brain and behavior (cf. Keil, Holmes, 19 Bennett, Davids, & Smith, 2000). In this sense, understanding of the development of group-20 related constructs such as collective efficacy can be enhanced by recent neuroscience literature. Specifically, evidence within cognitive neuroscience shows that when we observe 21 22 others actions and emotions, our brain activates as though we were experiencing those actions 23 and emotions ourselves (for a review see Gatti et al., 2012). This physical mechanism allows 24 us to empathise with others and provides an answer for 'theory of mind'. Practically, this

suggests that observing teammates behaviors and emotions is the physical process by which
 collective efficacy perceptions are formed.

3 To date, limited attention has been given to the potential of individual interventions 4 for manipulating psychological variables that contribute to group functioning in sport, and in 5 particular, collective efficacy beliefs. Studies have reported that both goal-setting (Gibson, 6 2001) and verbal self-guidance (Brown, 2003) hold a positive relationship with collective 7 efficacy, yet neither method has been employed extensively. Motivational general-mastery 8 imagery (MG-M), which requires the individual to image being mentally tough and confident in all circumstances, has been acknowledged as an effective method for the manipulation of 9 10 collective efficacy beliefs (e.g., Munroe-Chandler & Hall, 2004; Shearer, Mellalieu, Shearer, 11 & Roderique-Davies, 2009). Research has identified imagery and observation as similar yet 12 distinct cognitive processes, acknowledging the absence/presence of an external stimulus for 13 the individual as a clear difference between the two (e.g., Cumming, Clark, Ste-Marie, 14 McCullagh, & Hall, 2005; McCullagh & Weiss, 2001). However, given the proposed 15 observational basis of collective efficacy perceptions, observation interventions present a 16 viable alternative to imagery. Indeed, live observation provides a more accurate neural representation of action execution in comparison to imagery (Holmes & Calmels, 2008) 17 18 suggesting it may be more effective at influencing collective efficacy. Social comparison and 19 self-modeling techniques are suggested to provide individuals with efficacy information 20 (Maddux, 1995; Singleton & Feltz, 1999). Observation of a group task/action includes both 21 the modeling of oneself and others' actions and behaviors, and is thereby recognised as an 22 antecedent for efficacy beliefs in the form of vicarious experiences (Shearer, Holmes, & 23 Mellalieu, 2009). Specifically, Feltz, Short, and Sullivan (2008) outlined the potential for 24 modeling to influence efficacy beliefs by providing the observer with instructional 25 information, and by showing that a task can be learned and completed successfully.

1 Moreover, modeling has the capacity to provide an individual with performance

accomplishment information (Feltz, Landers, & Raeder, 1979), a source from which
collective efficacy perceptions can be formed.

4 Further support for the potential role of observation interventions in the development 5 of collective efficacy beliefs can also be found within the cognitive neuroscience literature. 6 Considerable evidence shows that similar neural pathways are accessed for both live 7 observation and movement execution (e.g., Cross, Hamilton, & Grafton, 2006; Grezes & 8 Decety, 2001; Uddin, Iacoboni, Lange, & Keenan, 2007), with the shared structures extending beyond motoric regions to the emotional limbic system (Carr, Iacoboni, Dubeau, 9 10 Mazziotta, & Lenzi, 2003). These findings suggest that an observation intervention can 11 provide an individual with similar information for actions, behaviors and emotions to that of 12 actual execution. Indeed, the techniques of self-observation and modeling have received 13 considerable attention as interventions for various human performance activities (e.g., 14 Baudry, Leroy, Seifert, & Chollet, 2005; Cross, Kraemer, Hamilton, Kelley, & Grafton, 15 2009; Feltz, Short, & Singleton, 2008). The majority of these studies have reported 16 performance benefits in skill acquisition as a result of observation, and while observation has yet to be considered as an intervention for collective efficacy, studies have reported increased 17 18 self-efficacy as a result of self-modeling (e.g., Clarke & Ste-Marie, 2007; Weiss, McCullagh, 19 Smith, & Berlant, 1998; Starek & McCullagh, 1999).

A salient factor to consider when studying collective efficacy is the level of analysis adopted. Although collective efficacy is a group's shared belief, it still reflects an individual's perceptions of the team's capabilities and may therefore be considered at both the individual and group level of analysis (Bandura, 1997). Collective efficacy has been examined both as an individual (e.g., Heuze, Sarrazin, Masiero, Raimbault, & Thomas, 2006) and group belief (e.g., Gibson, 1999), together with the use of both levels of analysis

1 simultaneously (Lindsley, Brass, & Thomas, 1995; Moritz & Watson, 1998). Bandura 2 advocated that each team member's belief in the team's overall capabilities should be 3 considered, and these individual measures aggregated to the team level. While aggregated 4 collective efficacy details a group's overall beliefs, it does not consider the differences that 5 may occur between individual perceptions within a group (Shearer, Holmes, et al., 2009). 6 Therefore, it would seem sensible that the individual-level analysis would have the greatest 7 sensitivity to measure small changes within a group (e.g., identifying team members who 8 have low collective efficacy). This suggests that an individual-level approach is appropriate 9 when considering the effects of an individual intervention upon collective efficacy 10 perceptions.

11 In consideration of both observation as an antecedent of collective efficacy (i.e., 12 vicarious experience), and the neural mechanisms of social cognition, observation 13 interventions have the potential to influence collective efficacy perceptions because they 14 represent the actual mechanisms by which collective efficacy is formed. Collective efficacy 15 perceptions are formed by perceiving what others feel, suggesting that video footage of 16 group-based performance and interactions can be used to influence such beliefs. Consequently, this investigation aimed to examine observation interventions as a method for 17 18 manipulating individual collective efficacy perceptions. In study one we explored the effect 19 of observation content upon collective efficacy beliefs. While observation content has yet to 20 be examined, imagery content (positive/negative) has been shown to influence several 21 correlates of collective efficacy, including: motor skill performance, sport performance, and 22 self-efficacy (e.g., Short et al., 2002; Taylor & Shaw, 2002; Woolfolk, Parrish, & Murphy, 23 1985). Based upon potential provision of both vicarious and mastery information through 24 observation, we hypothesised that changes in individual collective efficacy beliefs would be 25 contingent with the content of the observation intervention. Specifically, when considering a

1 lab-based obstacle course task, individuals allocated to a negative observation condition 2 would experience decreased efficacy, allocation to the neutral condition would result in no 3 change, and allocation to a positive condition would cause an increase in efficacy. 4 In study two we explored the effects of observation content familiarity upon 5 individual collective efficacy beliefs in a field-based setting (that of a sports team). As neural 6 activation is similar for action execution and observation of familiar action compared to 7 observation of non-familiar action (see Calvo-Merino, Glaser, Grezes, Passingham, & 8 Haggard, 2005, 2006) we predicted that a change in collective efficacy beliefs would be 9 dependent upon familiarity with the content of the observation intervention. Given that 10 athletes often train and compete in groups, sport provides an ideal environment to examine 11 this influence. Specifically, observing positive footage of one's own team performing 12 familiar activities was predicted to increase collective efficacy, whilst observing positive 13 footage of an unknown team performing unfamiliar activities was suggested to have no 14 impact upon efficacy beliefs.

15

## Study 1

Method

16

## 17 Participants

18 An opportunity sample of one hundred and thirty three undergraduate students ( $M_{age} =$ 19 20.63 years,  $SD_{age} = 1.84$  years) from a higher education institution in South Wales, UK 20 participated in this study. Each participant held membership with an interactive sports team, 21 ensuring a degree of familiarity with teamwork, physical activity, and group dynamics (i.e., 22 collective beliefs). The five most popular and successful team sports at the institution of the 23 researchers were used for this study (rugby union, soccer, field hockey, basketball, and 24 netball). Consistent with University ethical guidelines, participants provided informed 25 written consent prior to participation.

## 1 Measures

2 Collective efficacy. The Collective Efficacy Questionnaire for Sport (CEQS; Short, 3 Sullivan, & Feltz, 2005) was employed to measure individual-level perceptions of collective 4 efficacy. The CEQS is a 20-item questionnaire consisting of five factors: effort, persistence, 5 ability, preparation, and unity. Ratings were made on a 10-point rating scale ranging from 0 (not at all confident) to 9 (completely confident). Construct validation of the measure with 6 7 college-age student-athletes (Short et al.) using confirmatory factor analysis has indicated that 8 the model is robust (CFI = .92, NNFI = .90, SRMR = .06), the exception being the error of 9 approximation statistic (RMSEA = .10), which represents a mediocre fit (see Browne & 10 Cudeck, 1993). Short et al. also reported strong internal reliability ( $\alpha$  range = .85 - .96), with 11 similar findings evident for this study ( $\alpha = .91$ ).

## 12 **Procedure**

13 The experiment was fifteen-days in duration with participants required to attend two 14 sessions on day one and day fifteen respectively. In order to maximise motivation, 15 participants were told that they were to participate in a UK-wide experiment on teamwork, 16 competing in a task requiring balance, co-ordination and team work ("egg and spoon" race 17 combined with a team obstacle course) similar to that used by Shearer, Mellalieu, Thomson, 18 and Shearer (2008). The obstacle course consisted of thirteen cones, two upturned benches, 19 one speed ladder, three hula-hoops, five step boxes, three badminton posts, two badminton 20 nets, and three chairs, spanning the dimensions of a basketball court and completed in an 21 anti-clockwise direction (Figure 1). Teams were informed of the competitive nature of the 22 experiment and thus instructed to perform to the best of their abilities. Teams were led to 23 believe that they were participating as representatives of their University and that several 24 teams had already taken part in the experiment from other UK-based universities. This was

demonstrated by showing the participants a false datasheet, with a large sample size and
 names of universities for all over the UK.

.

To begin the experiment, participants were placed into teams of three with people whom they were already familiar (i.e., not strangers) and homogeneous in terms of both gender and height. Each team was randomly allocated to one of three treatment groups (i.e., positive, n = 16; neutral, n = 14; or negative, n = 15) remaining blind to this allocation. Each of the teams were instructed that they should not discuss performance results with participants from opposing teams and if they were found to have done so the team would be withdrawn from the competition.

10 Once formed, each team had three timed practice trials for the obstacle course task. 11 The task was setup in a relay format, requiring each of the three team members to complete 12 the obstacle course in the fastest time possible. Once each participant had completed the 13 obstacle course they would transfer the ball to the next participant (interactive component), 14 subsequently the ball was transferred from the first participant to the second, and from the 15 second to the third until all three had completed the course. Five second time penalties were 16 added to each team's overall time for any mistakes they made while completing the course. For example, time penalties were given for touching the golf ball with anything other than the 17 18 spoon (even during exchange from teammate to teammate), dropping the golf ball, putting a 19 foot down while crossing the benches, or touching/moving the nets. Each section of the 20 course was adjudicated by a member of the research team. The team was given five minutes 21 rest, the procedure was then completed two more times. Upon completion of the third trial, 22 the team was provided with a false average time for the three trials, and this was identified as 23 a mediocre time lying in the middle tenth of the fictitious database provided for all 24 participants across other UK universities. Participants were informed that all forms of

1

2

practice were prohibited and asked to return in fourteen days time to the laboratory, prior to participation in a competitive trial to be used for the UK wide experiment.

3 All practice sessions were video recorded for the purpose of developing team-specific 4 video interventions. This fourteen-day break period was required for the production of the 5 video interventions, during this period all video footage was edited, formulating multiple video clips for each of the teams ( $M_{clips} = 25$  per team). This footage consisted of actual 6 7 performance, team interactions during performance, and reactions to performance results. 8 The recordings focused on positive video footage (i.e., a celebratory reaction to success, a 9 performer being pleased with performance, a successful completion of one of the obstacles), 10 and negative video footage (i.e., disappointed reactions to failure, dropping the ball, a mistake 11 being made). The video interventions lasted twenty-five seconds, combining five separate 12 five-second video clips. Each intervention included five different obstacles and showed 13 footage for each of the three performers. The interventions were condition-based, meaning 14 groups allocated to the positive condition viewed positive video clips and groups allocated to 15 the negative condition viewed negative video clips collected from their respective practice 16 performances. For the neutral condition, to take account of the social cognitive nature of collective efficacy, a standardised video intervention was adopted based on the layout of the 17 18 obstacle course with no participants appearing in the footage.

When the participants returned to the laboratory fourteen days later, the competitive trials were fully explained and each team was reminded of the task requirements and their mediocre results in the practice trials. Each of the teams completed the CEQS for the first time (pre-intervention), after which they were informed that they would take part in the competitive trial in thirty minutes. Upon completion of this first measure, their respective intervention strategies were administered. Once the intervention was complete, collective efficacy responses were recorded for the second time (post-intervention) using the CEQS and
 the participants debriefed about the real purpose of the experiment.

## 3 Data Analysis

4 Data was screened for normality and homogeneity of variance using the Shapiro-Wilk 5 test and Levene's test respectively. A mixed 3 x 2 (condition x time) model ANOVA was 6 used to examine the data for main effects and interactions of the independent variables. 7 Specifically, condition (positive/neutral/negative) was used as the between-subjects factor, 8 while time (pre-intervention/post-intervention) was used as the within-subjects factor. 9 Simple planned contrasts were used to make comparisons between time (first) and condition 10 (last). In addition, Gabriel's procedure was used for post-hoc analysis as this test is accurate 11 when sample sizes are unequal (Field, 2009). All statistical procedures were conducted using 12 SPSS for Windows, version 19; utilising a minimum significance level of p = 0.05. **Results** 13 14 **Data Screening** 15 CEQS data for each group was screened for the assumptions of normality at both pre-16 and post-intervention. The Shapiro-Wilk test identified collective efficacy scores for the

17 positive (D (48) = .98-.99, p > .05), neutral (D (41) = .96-.97, p > .05), and negative groups

18 (D (44) = .96 - .98, p > .05), as normal at both time points. The Levene's test reported equal

19 variance in collective efficacy scores for all conditions both pre-intervention (F(2, 130) =

20 0.38, p > .05), and post-intervention (F(2, 130) = 5.20, p > .05).

## 21 Collective Efficacy Scores

An alpha level of .05 was used for the initial analyses. The mixed 3 x 2 ANOVA results for the overall CEQS scores suggested a non-significant main effect within groups for time, between the pre- and post-intervention measures (F(1,130) = .31, p > .05, r = .05), a significant main effect between groups for condition (F(2,130) = 16.04, p < .05, r = .33) and

1	a significant interaction between time and condition ( $F(2,130) = 47.99, p < .05, r = .52$ ) <sup>1</sup> .
2	Closer inspection of the score profiles indicated the nature of the difference between the three
3	conditions (see Figure 2). Specifically, pre-intervention collective efficacy scores (Table 1)
4	indicated little difference between the positive ( $M = 6.51$ , $SD = 0.81$ ), neutral ( $M = 6.49$ , $SD$
5	= 0.80) and negative conditions ( $M = 6.40$ , $SD = 0.78$ ). Post-hoc analysis using Gabriel's
6	procedure showed post-intervention differences in collective efficacy between the positive
7	and negative conditions ( $M_{diff} = .86, SE = .16, p < .05$ ) and the neutral and negative
8	conditions ( $M_{diff} = .72$ , $SE = .17$ , $p < .05$ ), however, no differences were observed between
9	the positive and neutral conditions ( $M_{diff} = .15, SE = .16, p > .05$ ). Specifically, an increase
10	was observed in mean scores for both the positive ( $M = 7.06$ , $SD = 0.71$ ) and neutral
11	conditions ( $M = 6.78$ , $SD = 0.92$ ) with a decrease evident for the negative condition ( $M =$
12	5.44, <i>SD</i> = 1.12).
13	Study 2
14	Method

#### 15 **Participants**

16 Participants (n = 36) were recruited via opportunity sampling from a university men's basketball squad (n = 18,  $M_{age} = 21.73$  years,  $SD_{age} = 1.51$  years) and other interactive sports 17 18 teams (n = 18,  $M_{age} = 21.94$  years,  $SD_{age} = 1.76$  years). Basketball players competed for either the men's 1<sup>st</sup> team or 2<sup>nd</sup> team in British Universities Western Divisions 1A and 2B, 19 20 respectively. Interactive team sports players were recruited from other popular sports at the 21 same institution (rugby union, soccer, and field hockey). Basketball players were recruited 22 for participation in this study because the controlled environment for competitive fixtures 23 allowed for the collection of detailed video footage. Participants from other interactive teams

<sup>&</sup>lt;sup>1</sup> An identical pattern of findings were derived when the separate dimensions of CE were operationalized. The results of the ANOVAs are available from the author upon request.

were recruited because of their understanding of competitive sport, and their relative lack of understanding of basketball performance. Together, these two sub-samples provided an opportunity to examine the effect of content familiarity upon collective efficacy responses to positively oriented video footage of competitive basketball. Consistent with University ethical guidelines, each of the participants provided informed written consent prior to participation.

7 Measures

8 Collective efficacy. Remaining consistent with the methods from study one,
9 collective efficacy was measured using the CEQS (Short et al., 2005). Cronbach alpha
10 coefficients indicated adequate internal reliability for the sample (α = .91).

## 11 **Procedure**

12 Following recruitment of participants, informed consent was obtained for each 13 individual. Video footage of the basketball teams participating in the study was collected over an 8-week period. During these dates the men's 1<sup>st</sup> team took part in eleven competitive 14 matches and the 2<sup>nd</sup> team took part in six competitive matches, ranging from university 15 16 league and cup to regional men's fixtures. Footage consisted of actual performance (on court), team interactions during performance (i.e., communication, team drills), and reactions 17 18 to performance results (both on and off court, i.e., successful baskets/plays). Recordings 19 focused on positive video footage (i.e., a celebratory reaction to success, a performer being 20 pleased with performance, a successful completion of an action, a significant performance 21 result). All video footage was edited using CyberLink PowerDirector 10 Ultra, producing 22 sixty five and seventy two video clips for the men's first and second teams respectively. In 23 coordination with the University basketball coach, criterion was set for the development of 24 both team-specific observation interventions. Specifically, all team members had to play an 25 active role in at least two of the video clips, and all aspects of overall basketball performance

1	had to be accounted for within the intervention as a whole. Subsequently, seven separate
2	video clips lasting between ten and fifteen seconds were selected for both basketball teams'
3	familiar observation intervention, lasting approximately ninety seconds in total.
4	Accordingly, the non-basketball participants were randomly allocated either the $1^{st}$ ( $n = 9$ ) or
5	$2^{nd}$ ( <i>n</i> = 9) basketball team intervention for their <i>unfamiliar</i> observation intervention.
6	Data collection comprised a three-step process that each participant completed
7	individually. To begin, participants completed the CEQS (pre-intervention), after which the
8	intervention was administered. Once the observation intervention was watched in full,
9	collective efficacy beliefs were once again collected using the CEQS (post-intervention) and
10	detailed information regarding the true nature of the study was revealed.
11	Data Analysis
12	Data was screened for normality and homogeneity of variance using the Shapiro-Wilk
13	test and Levene's test respectively. A mixed 2 x 2 (familiarity x time) model ANOVA was
14	used to examine the data for main effects and interactions of the independent variables for the
15	collective efficacy scores. Specifically, familiarity (familiar/unfamiliar) was used as the
16	between-subjects factor, while time (pre-intervention/post-intervention) was used as the
17	within-subjects factor. All statistical procedures were conducted using SPSS for Windows,
18	version 19, utilising a minimum significance level of $p = 0.05$ .
19	Results
20	Data Screening
21	CEQS data for each group was screened for the assumptions of normality at both pre-
22	and post-intervention. The Shapiro-Wilk test indicated that collective efficacy data for the
23	familiar ( <i>D</i> (18) = .9091, <i>p</i> >.05) and unfamiliar groups ( <i>D</i> (18) = .9494, <i>p</i> >.05) was
24	normal at both time points. The Levene's test reported equal variance in collective efficacy

1 so

scores for both groups pre-intervention (F(1, 34) = .49, p > .05) and post-intervention (F(1, 34) = .49, p > .05)

2 34) = .02, *p* >.05).

## **3 Collective Efficacy Scores**

4 An alpha level of .05 was used for the initial analyses. The mixed 2 x 2 ANOVA 5 results for the CEQS scores suggested a significant main effect within groups for time, 6 between the pre-intervention and post-intervention measures (F (1, 34) = 46.90, p < .001, r =.76), no main effect between groups for familiarity (F(1, 34) = 0.60, p > .05, r = .04) and a 7 8 significant interaction between time and familiarity  $(F(1, 34) = 11.72, p < .01, r = .51)^2$ . 9 Closer inspection of the score profiles indicated the nature of the difference between the 10 groups (See Figure 3). Specifically, pre-intervention collective efficacy scores recorded 11 using the CEQS (Table 1) identified that the familiar group had a lower mean score (M =12 6.16, SD = 1.08) than the unfamiliar group (M = 6.52, SD = 0.82). However, an increase was 13 observed in post-intervention mean scores for both the familiar group (M = 7.03, SD = 1.02) 14 and unfamiliar group (M = 6.81, SD = 0.87), this increase was greatest for the familiar group. 15 Discussion 16 Taken together our study findings promote observation interventions as a means to manipulate individual collective beliefs in groups. The results from study one support the 17 18 assumption that the content (positive, neutral, negative) of an observation intervention can be 19 used to manipulate individual collective efficacy perceptions. The positive intervention 20 caused an increase in collective efficacy beliefs comparable to previous findings examining 21 positive imagery and collective efficacy (e.g., Munroe-Chandler & Hall, 2004; Shearer, 22 Mellalieu et al., 2009). Observation of video footage with negative content resulted in 23 decreased collective efficacy beliefs, a similar finding to that reported in the existing imagery

<sup>&</sup>lt;sup>2</sup> An identical pattern of findings were derived when the separate dimensions of CE were operationalized. The results of the ANOVAs are available from the author upon request.

1 literature. Specifically, negative imagery use is associated with decreased motor skill 2 performance (Woolfolk et al., 1985), sport performance (e.g., Taylor & Shaw, 2002), and 3 self-efficacy (Short et al., 2002), all correlates of collective efficacy. As similarities exist 4 between imagery and observation, we would therefore expect imagery content and 5 observation content to hold a comparable influence towards collective efficacy perceptions. 6 Observation interventions have the capacity to provide an individual with both 7 mastery experiences and vicarious experiences. When referring to the provision of mastery 8 experiences through observation, the direction of change in collective efficacy beliefs will 9 ultimately depend upon the content of the observation intervention. Bandura (1997) suggests 10 that negative mastery experiences (i.e., failures) undermine efficacy development, this effect 11 being greatest when beliefs are yet to be firmly established, this was observed in study 1. 12 Moreover, when considering observation as a form of vicarious experience it is logical to 13 assume an association can exist in both a negative and positive direction. Goddard et al. 14 (2004) suggest that when an observer is viewing an identifiable model a change in their 15 efficacy beliefs will coincide with the nature of the model's performance. Previous research 16 has opted to use positive imagery and observation tactics when manipulating efficacy beliefs 17 (e.g., Dowrick, 1999; Shearer et al., 2008). However, our findings suggest that collective 18 efficacy can be influenced in both a positive and negative direction, emphasising the 19 importance of video content when considering an observation intervention for efficacy 20 manipulation.

The results from study two partially support the assumption that content familiarity is important when considering the manipulation of collective efficacy beliefs through observation-based techniques. Individuals observing video footage of their own team performing successful actions experienced larger increases in collective efficacy beliefs to those observing video footage of an unknown team of a different sport. Support for our

1 findings exists within previous modeling literature. Specifically, self-modeling and positive 2 self-review have received support as interventions to enhance self-efficacy (see Dowrick, 3 1999 for a full review). Both of these observation types provide an individual with video 4 footage of oneself performing an activity in a positive manner. As collective efficacy is 5 considered the group equivalent to self-efficacy, and a relationship has been established 6 between the two constructs, it seems reasonable that the largest efficacy response in our 7 second study was found for individuals who viewed footage of their own team performing 8 successfully. Bandura (1997, p. 94) suggests that the advantage of seeing oneself perform 9 successfully is that it "provides clear information on how best to perform skills, and it 10 strengthens beliefs in one's capability". Seeing oneself performing successfully potentially 11 evokes a greater efficacy response than viewing an unknown in an identical context.

12 As collective efficacy is both rooted in and shares the antecedents of self-efficacy 13 (Carron & Hausenblas, 1998), it is plausible that 'seeing oneself' is equally applicable to 14 'seeing one's group'. When considering observation of one's team as an alternative to selfmodeling, familiarity may have an important role in the effectiveness of this technique. 15 16 Varying levels of success have been achieved in past research examining self-modeling and 17 self-efficacy and it is suggested that model similarity is a distinguishing factor between 18 effective and ineffective studies (see Short & Ross-Stewart, 2009 for a review). Indeed, the 19 findings from our study indicate that model, action, and environmental similarity are all 20 important in the manipulation of efficacy beliefs. The observation intervention is most 21 influential when the content is familiar to the individual involved, emphasising the 22 importance of content familiarity. However, individual collective efficacy perceptions are 23 increased for the unfamiliar group also, suggesting that an observation intervention 24 displaying positive group based footage may also positively influence the development of 25 collective efficacy beliefs in those to whom the footage is unrelated. The potential for

emotional reward has been cited as the main reason for media consumers watching sports 1 2 performance (Raney, 2006). Indeed, competitive sports fixtures are highly emotive events 3 for those that are indirectly involved (i.e., fans/audience), often leading to changes in various 4 emotions whilst a performance is being viewed (i.e., arousal, self-esteem, mood; see e.g., 5 Kerr, 1994; Wann, Brewer, & Royalty, 1999; Raney & Depalma, 2006). Use of video 6 footage from competitive team sports performance is therefore likely to evoke an emotional 7 response from all individuals, no matter their familiarity with the sport/team displayed. We 8 suggest that observation of any group displaying positive 'group' characteristics and 9 producing positive performance is likely to inspire an increase in individual collective 10 efficacy beliefs. This effect is likely to be greatest when the individual is familiar to the 11 content of the observation intervention (e.g., viewing one's team performing in a familiar 12 situation). Sports fanship research suggests identification as an important motive for viewing 13 sports performance, while various studies have reported increased self-esteem and confidence 14 when viewing a favoured team performing successfully (e.g., Hirt, Zillmann, Erickson, & 15 Kennedy, 1992; Madrigal, 1995). Our findings also indicate that the level of identification 16 an individual holds with a team dictates the size of emotional response. Therefore, if we consider watching positive team sports footage, we would expect the size of an emotional 17 18 response (i.e., collective efficacy) to be dependent upon the individual's level of 19 identification (i.e., familiarity) with the team involved.

From a practical perspective our findings provide evidence for the use of observation interventions to increase individual-level collective efficacy beliefs for sports teams, with the potential for application to groups across other settings (e.g., military, educational, organisational). Our findings place emphasis on the need to control the content of video footage in order to ensure that an observation intervention has the desired influence upon an

25 individual's collective efficacy beliefs. In a sporting context, teams may employ a team-

specific observation intervention similar to that used in study two. For example, if a team
often struggles with a certain play, video footage of them performing this successfully could
be integrated within a training session, thereby increasing the team's collective efficacy
beliefs and potentially leading to improved performance in this situation. Additionally, a
team viewing an intervention with positive content immediately prior to competitive
performance may experience an immediate increase in collective efficacy beliefs to be carried
through to competition.

8 Although our findings indicate observation can be considered an effective method for 9 collective efficacy manipulation, there are some limitations to be considered in relation to the 10 neutral intervention adopted in study one and the population used for study two. Specifically, 11 participants in the neutral condition in study one reported experiencing a significant increase 12 in collective efficacy beliefs post-intervention, indicating that the content of the observation 13 intervention used for this condition may have been unsuitable. The intervention included 14 observation of obstacles used for the lab experiment which may have caused an individual to 15 imagine their team's previous performances in this setting. The use of three practice trials for 16 the obstacle course task afforded the likelihood that the participants experienced a positive 17 performance for at least one of the obstacles displayed. Therefore, although the video 18 intervention provided the individual with less performance accomplishment information 19 (mastery experiences) than that of the other conditions, it's potential to evoke a positive 20 emotional response may explain the subsequent increase in collective efficacy for the neutral 21 condition. Future research should consider using a neutral intervention with no association to 22 the task in hand. This may include observation of off-topic video footage, quotations from a 23 book, or an appropriate alternative (see Betz & Schifano, 2000 for an example of an 24 alternative neutral intervention). In study two the development of the intervention required 25 collection of video footage for both basketball teams across several fixtures. This meant it

was only feasible to use two teams and subsequently our study population couldn't exceed thirty-six as to avoid any biases. Despite this small population size, the within-subject and interaction effect sizes for this study (>.50) are classified as a large effect within previous guidelines (cf. Cohen, 1988, 1992), supporting the strength of the observation effect. If replicated, it is recommended that future research consider either using groups/teams with large populations or multiple groups/teams in order to ensure that the desired effects are attainable.

8 A further consideration in our study was the use of the CEQS measure to assess 9 collective efficacy. Short and colleagues (2005) developed the CEQS as a domain-specific 10 measure for use with sports teams. Whilst this allows for greater measurement consistency 11 between collective efficacy studies in sport, this does not follow Bandura's (2006) 12 recommendations for the development of context-specific scales that maximize concordance 13 between the task and the measure of collective efficacy. Although the CEQS cannot achieve 14 the same level of concordance as it measures team qualities that are common across sports, it 15 does overcome a number of inconsistencies in how collective efficacy has been 16 conceptualized, operationalized, and measured within previous literature (cf. Baker, 2001; 17 Maddux, 1999). Nevertheless, the utility of context- versus domain-specific measures is an 18 important consideration for future collective efficacy investigation in sport. In addition, 19 consistent with Bandura's (2006) guidelines and those of other measures utilized in efficacy-20 based research (e.g., Coaching Efficacy Scale (CES); Feltz, Chase, Moritz, & Sullivan, 1999) 21 this investigation used a 10-point rating scale to gauge efficacy strength for the CEQS. While 22 this method has been employed previously, research has also questioned its effectiveness and 23 suggested that rating scales of this size should be collapsed, as they are too large and can 24 confuse the respondent (Myers, Wolfe, & Feltz, 2005). Indeed, Myers et al. (2005) provided 25 evidence against the use of a 10-point scale using the CES to demonstrate that a 4-category

rating scale option, proved more effective. A revised form of the Coaching Efficacy Scale
 (CES II-HST: Myers, Feltz, Chase, Reckase, & Hancock, 2008), has also provided additional
 support for a 4-point rating scale over a 10-point scale. These findings suggest future
 investigation is warranted to specifically examine the ongoing psychometric properties of the
 CEQS and its utility in the measurement of collective efficacy.

6 Although our findings have shown that observation can be used to influence collective 7 efficacy for groups partaking in physical activity and sport, researchers are yet to consider its 8 effectiveness across other domains. There is a need to compare the effects of observation with other group dynamics interventions (e.g., traditional team building techniques) in 9 10 alternate contexts (e.g., organisational) to determine the most suitable intervention for each 11 setting. In study two we used a group equivalent of positive self-review modeling and there 12 is a need to examine the effects of this observation type for groups across multiple domains 13 (e.g., teaching faculties, army patrols). While our findings have shown that this observation 14 type is an effective collective efficacy intervention, we did not consider the potential for other 15 types of observation to influence collective efficacy. Future research should seek to compare 16 different modeling types when considering observation interventions for individuals within groups. It is possible that other forms of observation will provide an individual/group with 17 18 different sources of efficacy information to that identified for the observation method used in 19 this research. This may include another subset of modeling known as feed-forward 20 observation which has the capacity to either display a skill that is not yet acquired, or relay 21 performance in a context that is yet to be addressed (Dowrick, 1999). In addition, while our 22 investigation identified that group-based observation interventions can be used to influence 23 collective efficacy, we did not consider its effect upon group performance. Although a large 24 body of literature exists identifying a positive relationship between collective efficacy and 25 group performance (see Stajkovic, Lee, & Nyberg, 2009, for a full review), and self-modeling

has been shown to improve task performance (e.g., Feltz, Short, & Singleton, 2008), this
 relationship has not been considered at a group-level and represents an apparent area of future
 exploration.

4 Finally, part of the conceptual basis for our investigation is that similar neural 5 activation exists for social cognitions (e.g., collective efficacy) and both the observation and 6 execution of action, suggesting their potential involvement with the development of social 7 phenomena such as collective efficacy beliefs. Specifically, evidence within cognitive 8 neuroscience research shows the mirror neuron system (MNS) is activated both when an 9 individual performs an action, and when he/she views a similar action (for a review see Gatti 10 et al., 2012). Although consensus has yet to be reached on a specific function for the MNS, 11 there is agreement that this system accounts for several aspects of human social cognition, for 12 example, action understanding and motor intention (e.g., watching team mates perform a 13 strategy correctly). Furthermore, empirical findings suggest cortical midline structures 14 (CMS) account for additional aspects of social cognition to those supposedly accounted for 15 by the MNS (e.g., processing of social relationships; Iacoboni et al., 2004; Schilbach et al., 16 2006). Empathising with conspecifics' emotions is also proposed to activate similar brain 17 areas that include, but extend beyond the MNS to the limbic areas (which hold a close 18 association with emotion) via the insula (cf. Carr et al., 2003). Consequently, when 19 individuals consider perceptions of their groups' collective efficacy, it is likely that they 20 empathise with the content of the observed behaviors (e.g., a positive reaction to a score), 21 engaging these neural systems. Despite these potential neuro social links, research is yet to 22 directly measure the neural activity associated with collective efficacy development. No 23 explanation exists for the actual mechanisms that underpin both its function and action 24 (Shearer et al., 2009). Comprehension of the manner in which observation influences 25 collective efficacy will allow for the measurement of neural activity in both the MNS and

1 CMS via functional magnetic resonance imaging (fMRI). Findings from study two 2 correspond with the findings from two neuroscience studies examining MNS activity 3 associated with observation of motor skills in dance (Calvo-merino et al., 2005, 2006). 4 Greater MNS activity was identified when individuals observed movement patterns within 5 their existing motor repertoire in comparison to movement patterns that were yet to be 6 learned. As we have suggested, this motor area's strong association with both action 7 observation and social cognition acts as grounds for its involvement within the development 8 of collective efficacy. However, we did not measure MNS activity during observation of 9 team mates and we can therefore only suggest that changes in collective efficacy beliefs may 10 have occurred via the mechanism by which MNS activity was increased for Calvo-Merino's 11 studies. In line with the recommendations by Shearer and colleagues and the findings from 12 this investigation, it is therefore feasible that observation can be adopted as a means to 13 examine the neurological basis of collective efficacy, comparing brain activity associated 14 with positive footage of their own group's performance with subsequent activity associated 15 with unfamiliar group footage and neutral footage. 16 References Bandura, A. (1977). Self-efficacy: Toward a unifying theory of behavioural change. 17 18 Psychological Review, 84, 191-215. 19 Bandura, A. (1982). Self-efficacy mechanism in human agency. American Psychologist, 37, 20 2, 122-147. 21 Bandura, A. (1993). Perceived self-efficacy in cognitive development and functioning. 22 Educational Psychologist, 28, 117-148. 23 Bandura, A. (1997). Self-efficacy: The exercise of control. New York: W.H. Freeman and

24 Company.

1	Baudry, L., Leroy, D., Seifert, L., & Chollet, D. (2005). The effect of video training on
2	pommel horse circles according to circle phase. Journal of Human Movement Studies,
3	44, 313-334.
4	Betz, N. E., & Schifano, R. S. (2000). Evaluation of an intervention to increase realistic self-
5	efficacy and interests in college women. Journal of Vocational Behaviour, 56, 35-52.
6	Brown, T. C. (2003). The effect of verbal self-guidance training on collective efficacy and
7	team performance. Personnel Psychology, 56, 935-964.
8	Browne, M. W., & Cudeck, R. (1993). Alternative ways of assessing model fit. In K. A.
9	Bollen & J. S. Long (Eds.), Testing structural equation models (pp. 136-162). Beverly
10	Hills, CA: Sage.
11	Calvo-Merino, B., Glaser, D. E., Grezes, J., Passingham, R. E., & Haggard, P. (2005). Action
12	observation and acquired motor skills: An FMRI study with expert dancers. Cerebral
13	<i>Cortex, 15,</i> 1243–1249.
14	Calvo-Merino, B., Glaser, D. E., Grezes, J., Passingham, R. E., & Haggard, P. (2006). Seeing
15	or doing? Influence of visual and motor similarity in action observation. Current
16	Biology, 16, 1905-1910.
17	Carr, L., Iacoboni, M., Dubeau, M. C., Mazziotta, J. C., & Lenzi, G. L. (2003). Neural
18	mechanisms of empathy in humans: A relay from neural systems for imitation to limbic
19	areas. Proceedings of the National Academy of Sciences, 100, 9, 5497-5502.
20	Carron, A. V., & Hausenblas, H. A. (1998). Group dynamics in sport (2nd ed.). Morgantown,
21	WV: Fitness Information Technology.
22	Clarke, S. E., & Ste-Marie, D. M. (2007). The impact of self-as-a-model interventions on
23	children's self-regulation of learning and swimming performance. Journal of Sports
24	Sciences, 25, 577-586.

1	Cohen, J. (1988). Statistical power analysis for the behavioral sciences, (2nd ed.). Hillsdale,
2	NJ: Erlbaum.
3	Cohen, J. (1992). A power primer. Psychological Bulletin, 112, 155-159.
4	Cross, E. S., Hamilton, A. F., & Grafton, S. T. (2006). Building a motor simulation de novo:
5	Observation of dance by dancers. NeuroImage, 31, 3, 1257-1267.
6	Cross, E. S., Kraemer, D., Hamilton, A., Kelley, W. M., & Grafton, S. T. (2009). Sensitivity
7	of the action observation network to physical and observational learning. Cerebral
8	Cortex, 19, 2, 315-326.
9	Cumming, J., Clark, S. E., Ste-Marie, D. M., McCullagh, P., & Hall, C. (2005). The functions
10	of observational learning questionnaire (FOLQ). Psychology of Sport and Exercise, 6,
11	517-537.
12	Dowrick, P. W. (1999). A review of self-modeling and related interventions. Applied &
13	Preventive Psychology, 8, 23-39.
14	Feltz, D. L., Chase, M. A., Moritz, S. E., & Sullivan, P. J. (1999). A conceptual model of
15	coaching efficacy: Preliminary investigation and instrument development. Journal of
16	Educational Psychology, 91, 765-776.
17	Feltz, D. L., Landers, D. M., & Raeder, V. (1979). Enhancing self-efficacy in high avoidance
18	motor tasks: A comparison of modeling techniques. Journal of Sport Psychology,
19	1, 112-122.
20	Feltz, D. L., & Lirgg, C. D. (1998). Perceived team and player efficacy in hockey. Journal of
21	Applied Sport Psychology, 83, 557-564.
22	Feltz, D. L., Short, S. E., & Singleton, D. A. (2008). The effect of self-modeling on shooting
23	performance and self-efficacy with intercollegiate hockey players. In M. P. Simmons &
24	L. A. Foster (Eds.), Sport and exercise psychology research advances (pp. 9-18). New
25	York: Nova Science Publishers.

1	Feltz, D. L., Short, S. E., & Sullivan, P. (2008). Self-efficacy in sport: Research and
2	strategies for working with athletes, teams, and coaches. Champaign, IL: Human
3	Kinetics.
4	Field, A. (2009). Discovering statistics using SPSS (3rd ed.). London: Sage.
5	Gatti, R., Tettamanti, A., Gough, P. M., Riboldi, E., Marinoni, L., & Buccino, G. (2012).
6	Action observation versus motor imagery in learning a complex motor task: A short
7	review of literature and a kinematics study. Neuroscience Letters, 540, 37-42.
8	George, T. R., & Feltz, D. L. (1995). Motivation in sport from a collective efficacy
9	perspective. International Journal of Sport Psychology, 26, 98-116.
10	Gibson, C. B. (1999). Do they do what they believe they can? Group efficacy and group
11	effectiveness across tasks and cultures. Academy of Management Journal, 42, 138–52.
12	Gibson, C. B. (2001). Me and us: Differential relationships among goal-setting training,
13	efficacy and effectiveness at the individual and team level. Journal of Organizational
14	Behaviour, 22, 789-808.
15	Goddard, R. D. (2001). Collective efficacy: A neglected construct in the study of schools and
16	student achievement. Journal of Educational Psychology, 93, 3, 467-476.
17	Goddard, R. D., Hoy, W. K., & Hoy, A. W. (2004). Collective efficacy beliefs: Theoretical
18	developments, empirical evidence, and future directions. Educational Researcher, 33, 3,
19	3-13.
20	Gorrell, J., & Capron, E. (1990). Cognitive modeling and self-efficacy: Effects on pre-service
21	teachers' learning of teaching strategies. Journal of Teacher Education, 21, 245-259.
22	Greenlees, I. A., Graydon, J. K., & Maynard, I. W. (1999). The impact of collective efficacy

beliefs on effort and persistence in a group task. *Journal of Sports Sciences*, 17, 151-158.

1	Greenlees, I. A., Graydon, J. K., & Maynard, I. W. (2000). The impact of individual efficacy
2	beliefs on group goal selection and group goal commitment. Journal of Sports Sciences,
3	18, 451-459.
4	Grezes, J., & Decety, J. (2001). Functional anatomy of execution, mental simulation,
5	observation, and verb generation of actions: A meta-analysis. Human Brain Mapping,
6	12, 1-19.
7	Hagen, K. M., Gutkin, T. B., Wilson, C. P., & Oats, R. G. (1998). Using vicarious experience
8	and verbal persuasion to enhance self-efficacy in pre-service teachers: 'priming the
9	pump' for consultation. School Psychology Quarterly, 13, 169-178.
10	Heuze, J., Sarrazin, P., Masiero, M., Raimbault, N., & Thomas, J. (2006). The relationships
11	of perceived motivational climate to cohesion and collective efficacy in elite female
12	teams. Journal of Applied Sport Psychology, 18, 201-218.
13	Hirt, E. R., Zillmann, D., Erickson, G. A., & Kennedy, C. (1992). Costs and benefits of
14	allegiance: Changes in fans' self-ascribes competencies after team victory versus defeat.
15	Journal of Personality and Social Psychology, 63, 724-738.
16	Hodges, L., & Carron, A. (1992). Collective efficacy and group performance. International
17	Journal of Sport Psychology, 23, 48-59.
18	Holmes, P., & Calmels, C. (2008). A neuroscientific review of imagery and observation use
19	in sport. Journal of Motor Behaviour, 40, 433-445.
20	Iacoboni, M., Lieberman, M. D., Knowlton, B. J., Molnar-Szakacs, I., Moritz, M., Throop, C.
21	J., & Fiske, A. P. (2004). Watching social interactions produced dorsmedial prefrontal
22	and medial parietal BOLD fMRI signal increases compared to a resting baseline.
23	Neuroimage, 21, 1167-1173.

Keil, D., Holmes, P.,	Bennett, S., Davids, I	K., & Smith, N. (2	.000). Theory a	nd practice in

- sport psychology and motor behaviour needs to be constrained by integrative modelling
  of brain and behaviour. *Journal of Sports Sciences*, *18*, 433-443.
- 4 Kerr, J. H. (1994). Understanding soccer hooliganism. Buckingham: Open University Press
- 5 Kozub, S. A., & McDonnell, J. F. (2000). Exploring the relationship between cohesion and
- 6 collective efficacy in rugby teams. *Journal of Sport Behavior*, 23, 120-129.
- 7 Lindsley, D. H., Brass, D. J., & Thomas, J. B. (1995). Efficacy performance spirals: A
- 8 multilevel perspective. *Academy of Management Review*, 20, 645-678.
- 9 Maddux, J. E. (1995). Self-efficacy, adaptation, and adjustment: Theory, research, and
- 10 *application*. New York: Plenum Press.
- Madrigal, R. (1995). Cognitive and affective determinants of fan satisfaction with sporting
  event attendance. *Journal of Leisure Research*, 27, 205-227.
- 13 Magyar, M. T., Feltz, D. L., & Simpson, I. P. (2004). Individual and crew-level determinants
- 14 of collective efficacy in rowing. *Journal of Sport and Exercise Psychology*, 26, 136-153.
- 15 McCullagh, P., & Weiss, M. R. (2001). Modeling: Considerations for motor skill
- 16 performance and psychological responses. In R. N. Singer, H. A. Hausenblas, & C. M.
- 17 Janelle (Eds.), *Handbook of research on sport psychology* (2<sup>nd</sup> ed., pp. 205-238). New
- 18 York: Wiley.

- Moritz, S. E., & Watson, C. B. (1998). Levels of analysis issues in group psychology: Using
   efficacy as an example of a multilevel model. *Group Dynamics: Theory. Research and Practice*, 2, 285-298.
- Munroe-Chandler, K. J., & Hall, C. R. (2004). Enhancing the collective efficacy of a soccer
   team through motivational general-mastery imagery. *Imagination, Cognition, and*
- 24 *Personality*, 24, 51-67.

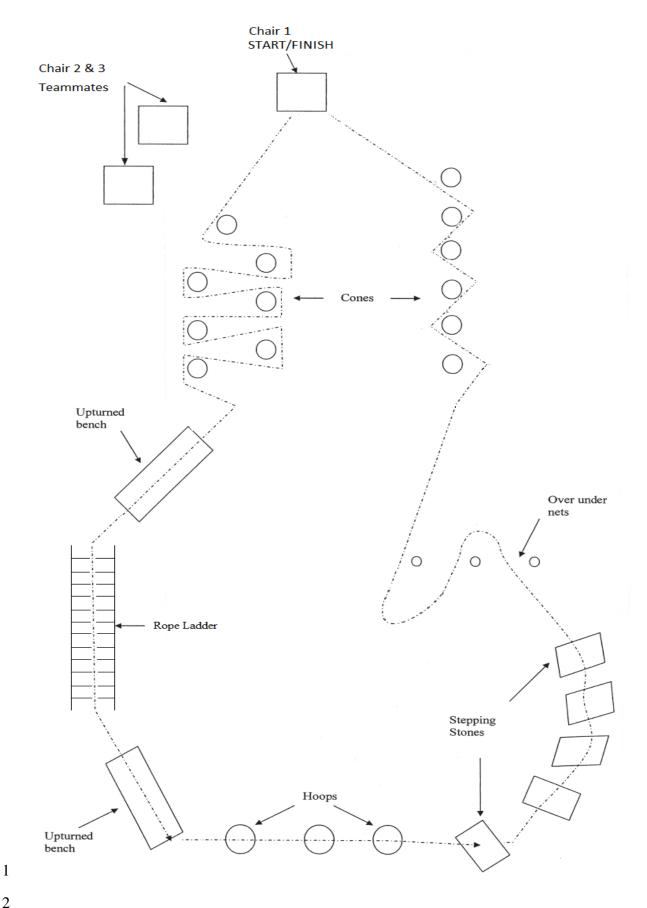
1	Myers, N. D., Feltz, D. L., Chase, M. A., Reckase, M. D., & Hancock, G. R. (2008). The
2	coaching efficacy scale II - High school teams. Educational and Psychological
3	Measurement, 68, 6, 1059-1076.
4	Myers, N. D., Feltz, D. L., & Short, S. E. (2004). Collective efficacy and team performance:
5	A longitudinal study of collegiate football teams. Group Dynamics: Theory, Research,
6	and Practice, 8, 126-138.
7	Myers, N. D., Payment, C., & Feltz, D. L. (2004). Reciprocal relationships between collective
8	efficacy and team performance in women's ice hockey. Group Dynamics: Theory,
9	Research, and Practice, 8, 182-195.
10	Myers, N. D., Wolfe, E. W., & Feltz, D. L. (2005). An evaluation of the psychometric
11	properties of the coaching efficacy scale for American coaches. Measurement in Physical
12	Education and Exercise Science, 9, 135-160.
13	Nunnally, J. C., & Bernstein, I. H. (1994). Psychometric theory (3rd ed.). New York:
14	McGrawHill.
15	Raney, A. A. (2006). Why we watch and enjoy mediated sports. In A. A. Raney & J. Bryant
16	(Eds.), Handbook of sports and media (pp. 339-358). Taylor & Francis e-library.
17	Raney, A. A., & Depalma, A. (2006). The effect of viewing varying levels of aggressive
18	sports programming on enjoyment, mood, and perceived violence. Mass Communication
19	and Society, 9, 3, 321-338.
20	Schilbach, L., Wohlschlaeger, A. M., Kraemer, N. C., Newen, A., Shah, N. J., Fink, G. R., &
21	Vogeley, K. (2006). Being with virtual others: Neural correlates of social interaction.
22	Neuropsychologia, 44, 718-730.
23	Shearer, D. A., Holmes, P., & Mellalieu, S. D. (2009). Collective efficacy in sport: The future
24	from a social neuroscience perspective. International Review of Sport and Exercise
25	Psychology, 2, 38-53.

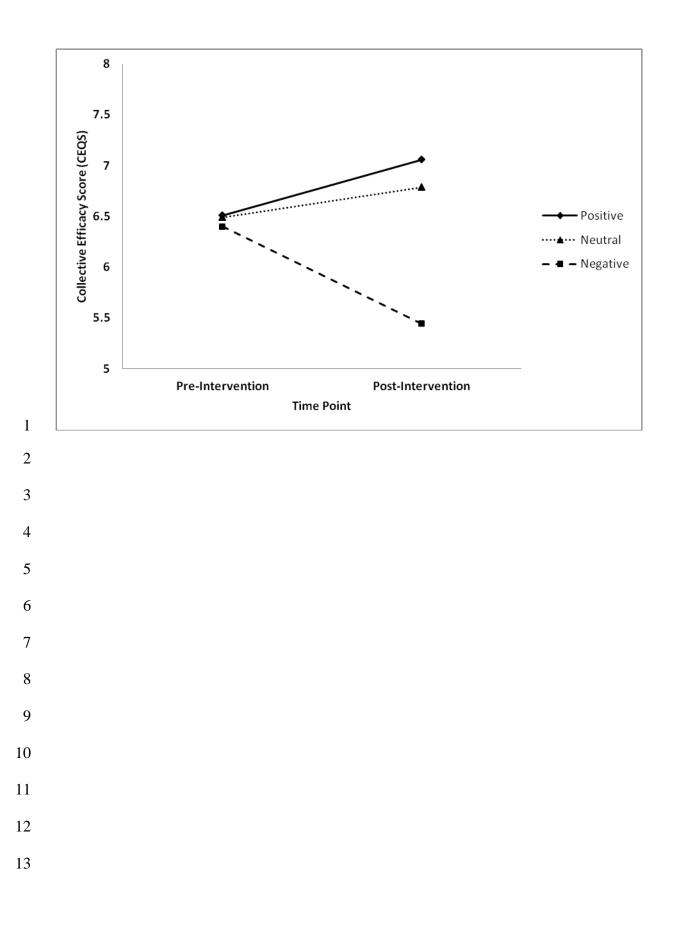
1	Shearer, D. A., Mellalieu, S. D., Thomson, R., & Shearer, C. (2008). The effects of an
2	imagery intervention with motivational general-mastery content upon collective efficacy
3	perceptions for a novel team task. Imagination, Cognition and Personality, 27, 293-311.
4	Shearer, D. A., Mellalieu, S. D., Shearer, C., & Roderique-Davies, G. (2009). The effects of a
5	video-aided imagery intervention upon collective efficacy in an international
6	Paralympics wheelchair basketball team. Journal of Imagery research in Sport and
7	Physical Activity, 4, 1. doi: 10.2202/1932-0191.1039.
8	Short, S. E., Bruggeman, J. M., Engel, S. G., Marback, T. L., Wand, L. J., Willadsen, A., &
9	Short, M. W. (2002). The effect of imagery function and imagery direction on self-
10	efficacy and performance on a golf-putting task. The Sport Psychologist, 16, 48-67.
11	Short, S. E., & Ross-Stewart, L. (2009). A review of self-efficacy based interventions. In S.
12	D. Mellalieu & S. Hanton (Eds.), Applied sport psychology advances: A review (pp. 221-
13	281). London, UK: Routledge.
14	Short, S. E., Sullivan, P., & Feltz, D. L. (2005). Development and preliminary validation of
15	the collective efficacy questionnaire for sports. Measurement in Physical Education and
16	Exercise Science, 9, 181-202.
17	Singleton, D. A., & Feltz, D. L. (1999). The effects of self-modeling on shooting performance
18	and self-efficacy among intercollegiate hockey players. Unpublished manuscript,
19	Michigan State University, East Lansing.
20	Starek, J., & McCullagh, P. (1999). The effect of self-modeling on the performance of
21	beginner swimmers. The Sport Psychologist, 13, 269-287.
22	Stajkovic, A. D., Lee, D., & Nyberg, A. J. (2009). Collective efficacy, group potency, and
23	group performance: Meta-analyses of their relationships, and test of a mediation model.
24	Journal of Applied Psychology, 94, 814-828.

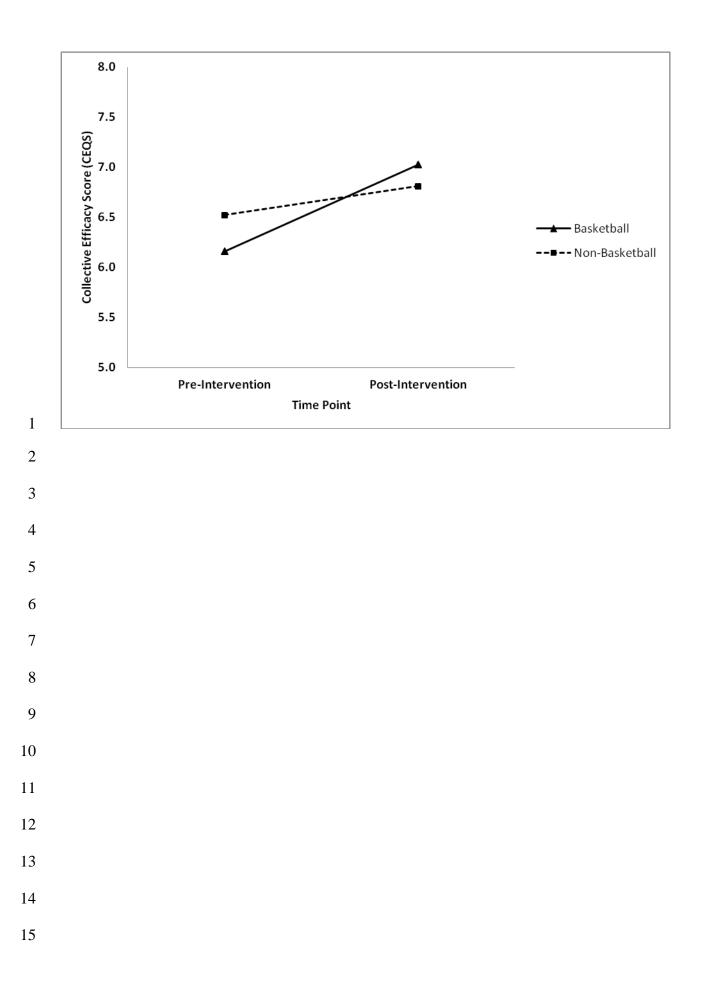
1	Taylor, J. A., & Shaw, D. F. (2002). The effects of outcome imagery on golf-putting
2	performance. Journal of Sports Sciences, 20, 607-613.
3	Uddin, L. Q., Iacoboni, M., Lange, C., & Keenan, J. P. (2007). The self and social cognition:
4	The role of cortical midline structures and mirror neurons. Trends in Cognitive Sciences,
5	11, 153-157.
6	Wann, D. L., Brewer, K. R., & Royalty, J. L. (1999). Sport fan motivation: Relationships
7	with team identification and emotional reactions to sporting events. International Sports
8	Journal, 3, 8-18.
9	Watson, C. B., Chemers, M. M., & Preiser, N. (2001). Collective efficacy: A multilevel
10	analysis. Personality and Social Psychology Bulletin, 27, 1057-1068.
11	Weiss, M. R., McCullagh, P., Smith, A. L., & Berlant, A. R. (1998). Observational learning
12	and the fearful child: Influence of peer models on swimming skill performance and
13	psychological responses. Research Quarterly for Exercise and Sport, 69, 380-394.
14	Woolfolk, R. L., Parrish, M. W., & Murphy, S. M. (1985). The effects of positive and
15	negative imagery on motor skill performance. Cognitive Therapy and Research, 9, 335-
16	341.
17	Zacarro, S. J., Blair, V., Peterson, C., & Zazanis, M. (1995). Collective efficacy. In J. E.
18	Maddux (Ed.), Self-efficacy, adaptation, and adjustment: Theory, research, and
19	application (pp. 305-328). New York: Plenum Press.

## 1 Figure Captions

- 2 *Figure 1.* Overhead view of the layout of the obstacle course used for the team-based task.
- 3 Figure 2. Intervention effect upon collective efficacy beliefs for positive, negative and
- 4 neutral conditions.
- 5 Figure 3. Intervention effect upon collective efficacy beliefs for basketball and non-
- 6 basketball conditions.







- 1 Table 1
- 2 Mean and Standard Deviations for Pre- and Post-intervention Collective Efficacy for
- 3 Positive, Negative, and Control Conditions
- 4

Condition	<b>Pre-intervention</b>		Post-intervention	
	Mean	SD	Mean	SD
Positive	6.51	0.81	7.06	0.71
Neutral	6.49	0.80	6.78	0.92
Negative	6.40	0.78	5.44	1.12

- 1 Table 2
- 2 Mean and Standard Deviations for Pre- and Post-intervention Collective Efficacy for
- 3 Basketball and Non-basketball Groups
- 4

Condition	<b>Pre-intervention</b>		Post-intervention	
	М	SD	Μ	SD
CEQS				
Basketball	6.16	1.08	7.03	1.02
Non-basketball	6.52	0.82	6.81	0.87